ADMINISTRATION & FINANCE



2015-2016 RESOURCE ALLOCATION PLAN ADMINISTRATION & FINANCE

TABLE OF CONTENTS

| CONSOLIDATION | 1 |
|--|----|
| ADMINISTRATION | |
| 500000 - Office of the Vice President | 2 |
| 500000/03800 - Strategic Initiative | 3 |
| 500100 - Associate Vice President for Administration and Finance | 4 |
| <u>UTILITIES</u> | |
| 500015 - Utilities | 5 |
| <u>FACILITIES</u> | |
| 500300 - Facilities Services | 6 |
| 500600 - Planning, Design, and Construction | 7 |
| 500650 - AVP for Facilities, Planning, Design, and Construction | 8 |
| FINANCE | |
| 500105 - Business Financial Services | 9 |
| 500110 - Student Financial Services | 10 |
| 500115 - Budget Administration | 11 |
| 500125 - Procurement and Support Services | 12 |
| HUMAN RESOURCES | |
| 500130 - Payroll | 13 |
| 500400 - Human Resources Management | 14 |
| 500405 - Equity and Inclusion | 15 |
| 500410 - Non-Faculty/Management Reclass | 16 |



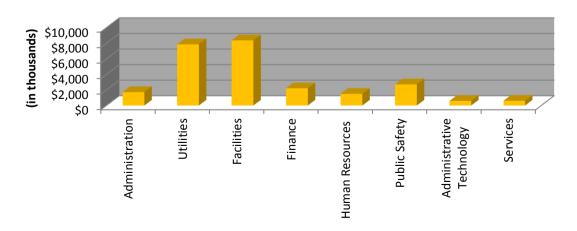
2015-2016 RESOURCE ALLOCATION PLAN ADMINISTRATION & FINANCE

TABLE OF CONTENTS

PUBLIC SAFETY

| 500510 - Environmental Health and Safety | 17 |
|--|----|
| 500515 - Environmental Health and Safety- Bio Safety | 18 |
| 500520 - Environmental Health and Safety- Radiation Safety | 19 |
| 500705 - Police | 20 |
| ADMINISTRATIVE TECHNOLOGY | |
| 500200 - Administrative Technology | 21 |
| SERVICES | |
| 500205 - One Card | 22 |
| 500530 - Shipping and Receiving | 23 |
| 500535 - Property Management | 24 |
| 500540 - Mail Services | 25 |
| 500541 - Distribution Center | 26 |

Overview





2015-2016 RESOURCE ALLOCATION ADMINISTRATION AND FINANCE

Consolidation

| | 2014-15 Base | 2014-15 Salary Incr. | 2015-16 Base | 2015-16 Base Adj. | 2015-16 RAP 1 | 2015-16 Adj. Base |
|--------------------------------------|--------------|----------------------|--------------|-------------------|---------------|-------------------|
| | FUNDS | FUNDS | FUNDS | FUNDS | FUNDS | FUNDS |
| SALARIES & WAGES: | | | | | | |
| Faculty | | | | | | |
| Non-Faculty | \$13,695,984 | \$457,862 | \$14,153,846 | | \$1,008,280 | \$15,162,126 |
| Faculty Promotion | | | | | | |
| Non-Faculty & Management Reclass | 44,543 | | 44,543 | | | 44,543 |
| Work Study On/Off Campus | | | | | | |
| TOTAL SALARIES & WAGES: | \$13,740,527 | \$457,862 | \$14,198,389 | \$0 | \$1,008,280 | \$15,206,669 |
| OPERATING EXPENSE & EQUIPMENT: | | | | | | |
| Supplies & Services | \$2,456,450 | | \$2,456,450 | \$1,130,814 | (\$1,209,980) | \$2,377,284 |
| Equipment | 28,931 | | 28,931 | | | 28,931 |
| Miscellaneous | | | | | | |
| Assistive Device Program | 31,225 | | 31,225 | | | 31,225 |
| Special Repairs | | | | | 250,000 | 250,000 |
| Utilities | 6,926,886 | | 6,926,886 | 700,000 | | 7,626,886 |
| IRA | 38,621 | | 38,621 | | | 38,621 |
| Mastercard/Visa | | | | | | |
| State General Services | | | | | | |
| Unmet Budget Needs | | | | | | |
| Child Care Center | 47,650 | | 47,650 | | | 47,650 |
| Information Resource & Technology | 50,630 | | 50,630 | | | 50,630 |
| TOTAL OPERATING EXPENSE & EQUIPMENT: | \$9,580,393 | \$0 | \$9,580,393 | \$1,830,814 | (\$959,980) | \$10,451,227 |
| TOTAL | \$23,320,920 | \$457,862 | \$23,778,782 | \$1,830,814 | \$48,300 | \$25,657,896 |



2015-2016 RESOURCE ALLOCATION ADMINISTRATION AND FINANCE

Vice President for Administration and

500000 (0601)


| 500000 (0601) | | | | | | CFO |
|--------------------------------------|--------------|----------------------|--------------|-------------------|---------------|-------------------|
| | 2014-15 Base | 2014-15 Salary Incr. | 2015-16 Base | 2015-16 Base Adj. | 2015-16 RAP 1 | 2015-16 Adj. Base |
| | FUNDS | FUNDS | FUNDS | FUNDS | FUNDS | FUNDS |
| SALARIES & WAGES: | | | | | | |
| Faculty | | | | | | |
| Non-Faculty | \$594,672 | \$13,937 | \$608,609 | | | \$608,609 |
| Faculty Promotion | | | | | | |
| Non-Faculty & Management Reclass | | | | | | |
| Work Study On/Off Campus | | | | | | |
| TOTAL SALARIES & WAGES: | \$594,672 | \$13,937 | \$608,609 | \$0 | \$0 | \$608,609 |
| OPERATING EXPENSE & EQUIPMENT: | | | | | | |
| Supplies & Services * | \$562,231 | | \$562,231 | \$1,130,814 | (\$998,496) | \$694,549 |
| Equipment | | | | | | |
| Miscellaneous | | | | | | |
| Assistive Device Program | | | | | | |
| Special Repairs | | | | | | |
| Utilities | | | | | | |
| IRA | | | | | | |
| Mastercard/Visa | | | | | | |
| State General Services | | | | | | |
| Unmet Budget Needs | | | | | | |
| Child Care Center | | | | | | |
| Information Resource & Technology | | | | | | |
| TOTAL OPERATING EXPENSE & EQUIPMENT: | \$562,231 | \$0 | \$562,231 | \$1,130,814 | (\$998,496) | \$694,549 |
| TOTAL | \$1,156,903 | \$13,937 | \$1,170,840 | \$1,130,814 | (\$998,496) | \$1,303,158 |

^{*} Includes commitment to the division's strategic initiative.



500000-03800 (0601) Strategic Initiative

| 300000-03000 (0001) | 2014-15 Base | 2014-15 Salary Incr. | 2015-16 Base | 2015-16 Base Adj. | 2015-16 RAP 1 | 2015-16 Adj. Base |
|--------------------------------------|--------------|----------------------|--------------|-------------------|---------------|-------------------|
| | FUNDS | FUNDS | FUNDS | FUNDS | FUNDS | FUNDS |
| SALARIES & WAGES: | | | | | | |
| Faculty | | | | | | |
| Non-Faculty | | | | | | |
| Faculty Promotion | | | | | | |
| Non-Faculty & Management Reclass | | | | | | |
| Work Study On/Off Campus | | | | | | |
| TOTAL SALARIES & WAGES: | \$0 | \$0 | \$0 | \$0 | \$0 | \$0 |
| OPERATING EXPENSE & EQUIPMENT: | | | | | | |
| Supplies & Services | \$50,616 | | \$50,616 | | | \$50,616 |
| Equipment | | | | | | |
| Miscellaneous | | | | | | |
| Assistive Device Program | | | | | | |
| Special Repairs | | | | | | |
| Utilities | | | | | | |
| IRA | | | | | | |
| Mastercard/Visa | | | | | | |
| State General Services | | | | | | |
| Unmet Budget Needs | | | | | | |
| Child Care Center | | | | | | |
| Information Resource & Technology | | | | | | |
| TOTAL OPERATING EXPENSE & EQUIPMENT: | \$50,616 | \$0 | \$50,616 | \$0 | \$0 | \$50,616 |
| TOTAL | \$50,616 | \$0 | \$50,616 | \$0 | \$0 | \$50,616 |



2015-2016 RESOURCE ALLOCATION ADMINISTRATION AND FINANCE

Associate Vice President Administration and

500100 (0602)

| 500100 (0602) | | | | | | Finance |
|--------------------------------------|--------------|----------------------|--------------|-------------------|---------------|-------------------|
| | 2014-15 Base | 2014-15 Salary Incr. | 2015-16 Base | 2015-16 Base Adj. | 2015-16 RAP 1 | 2015-16 Adj. Base |
| | FUNDS | FUNDS | FUNDS | FUNDS | FUNDS | FUNDS |
| SALARIES & WAGES: | | | | | | |
| Faculty | | | | | | |
| Non-Faculty | \$218,412 | \$6,516 | \$224,928 | | \$7,900 | \$232,828 |
| Faculty Promotion | | | | | | |
| Non-Faculty & Management Reclass | | | | | | |
| Work Study On/Off Campus | | | | | | |
| TOTAL SALARIES & WAGES: | \$218,412 | \$6,516 | \$224,928 | \$0 | \$7,900 | \$232,828 |
| OPERATING EXPENSE & EQUIPMENT: | | | | | | |
| Supplies & Services | \$7,136 | | \$7,136 | | | \$7,136 |
| Equipment | | | | | | |
| Miscellaneous | | | | | | |
| Assistive Device Program | | | | | | |
| Special Repairs | | | | | | |
| Utilities | | | | | | |
| IRA (Program 11118) | 38,621 | | 38,621 | | | 38,621 |
| Mastercard/Visa | | | | | | |
| State General Services | | | | | | |
| Unmet Budget Needs | | | | | | |
| Child Care Center (Program 11130) | 47,650 | | 47,650 | | | 47,650 |
| Information Resource & Technology | 50,630 | | 50,630 | | | 50,630 |
| TOTAL OPERATING EXPENSE & EQUIPMENT: | \$144,037 | \$0 | \$144,037 | \$0 | \$0 | \$144,037 |
| TOTAL | \$362,449 | \$6,516 | \$368,965 | \$0 | \$7,900 | \$376,865 |



2015-2016 RESOURCE ALLOCATION ADMINISTRATION AND FINANCE

500015 (0704) Utilities

| 300013 (0704) | 2014-15 Base | 2014-15 Salary Incr. | 2015-16 Base FUNDS | 2015-16 Base Adj. | 2015-16 RAP 1 FUNDS | 2015-16 Adj. Base FUNDS |
|--------------------------------------|--------------|----------------------|-----------------------|-------------------|------------------------|----------------------------|
| | FUNDS | FUNDS | FUNDS | FUNDS | FUNDS | FUNDS |
| SALARIES & WAGES: | | | | | | |
| Faculty | | | | | | |
| Non-Faculty | | | | | | |
| Faculty Promotion | | | | | | |
| Non-Faculty & Management Reclass | | | | | | |
| Work Study On/Off Campus | | | | | | |
| TOTAL SALARIES & WAGES: | \$0 | \$0 | \$0 | \$0 | \$0 | \$0 |
| OPERATING EXPENSE & EQUIPMENT: | | | | | | |
| Supplies & Services | \$250,000 | | \$250,000 | | (\$250,000) | |
| Equipment | | | | | | |
| Miscellaneous | | | | | | |
| Assistive Device Program | | | | | | |
| Special Repairs | | | | | 250,000 | \$250,000 |
| Utilities | 6,926,886 | | 6,926,886 | \$700,000 | | 7,626,886 |
| IRA | | | | | | |
| Mastercard/Visa | | | | | | |
| State General Services | | | | | | |
| Unmet Budget Needs | | | | | | |
| Child Care Center | | | | | | |
| Information Resource & Technology | | | | | | |
| TOTAL OPERATING EXPENSE & EQUIPMENT: | \$7,176,886 | \$0 | \$7,176,886 | \$700,000 | \$0 | \$7,876,886 |
| TOTAL | \$7,176,886 | \$0 | \$7,176,886 | \$700,000 | \$0 | \$7,876,886 |



2015-2016 RESOURCE ALLOCATION ADMINISTRATION AND FINANCE

500300 (0701) Facilities Services


| 200200 (0701) | 2014-15 Base | 2014-15 Salary Incr. | 2015-16 Base | 2015-16 Base Adj. | 2015-16 RAP 1 | 2015-16 Adj. Base |
|--------------------------------------|--------------|----------------------|--------------|-------------------|---------------|-------------------|
| | FUNDS | FUNDS | FUNDS | FUNDS | FUNDS | FUNDS |
| SALARIES & WAGES: | | | | | | |
| Faculty | | | | | | |
| Non-Faculty | \$5,871,340 | \$144,780 | \$6,016,120 | | \$266,286 | \$6,282,406 |
| Faculty Promotion | | | | | | |
| Non-Faculty & Management Reclass | | | | | | |
| Work Study On/Off Campus | | | | | | |
| TOTAL SALARIES & WAGES: | \$5,871,340 | \$144,780 | \$6,016,120 | \$0 | \$266,286 | \$6,282,406 |
| OPERATING EXPENSE & EQUIPMENT: | | | | | | |
| Supplies & Services | \$1,453,685 | | \$1,453,685 | | | \$1,453,685 |
| Equipment | 28,931 | | 28,931 | | | 28,931 |
| Miscellaneous | | | | | | |
| Assistive Device Program | | | | | | |
| Special Repairs | | | | | | |
| Utilities | | | | | | |
| IRA | | | | | | |
| Mastercard/Visa | | | | | | |
| State General Services | | | | | | |
| Unmet Budget Needs | | | | | | |
| Child Care Center | | | | | | |
| Information Resource & Technology | | | | | | |
| TOTAL OPERATING EXPENSE & EQUIPMENT: | \$1,482,616 | \$0 | \$1,482,616 | \$0 | \$0 | \$1,482,616 |
| TOTAL | \$7,353,956 | \$144,780 | \$7,498,736 | \$0 | \$266,286 | \$7,765,022 |



2015-2016 RESOURCE ALLOCATION ADMINISTRATION AND FINANCE

Planning, Design, & Construction

| 200000 (0701) | 2014-15 Base | 2014-15 Salary Incr. | 2015-16 Base | 2015-16 Base Adj. | 2015-16 RAP 1 | 2015-16 Adj. Base |
|--------------------------------------|--------------|----------------------|--------------|-------------------|---------------|-------------------|
| | FUNDS | FUNDS | FUNDS | FUNDS | FUNDS | FUNDS |
| SALARIES & WAGES: | | | | | | |
| Faculty | | | | | | |
| Non-Faculty | \$242,688 | \$9,465 | \$252,153 | | \$21,708 | \$273,861 |
| Faculty Promotion | | | | | | |
| Non-Faculty & Management Reclass | | | | | | |
| Work Study On/Off Campus | | | | | | |
| TOTAL SALARIES & WAGES: | \$242,688 | \$9,465 | \$252,153 | \$0 | \$21,708 | \$273,861 |
| | | | | | | |
| OPERATING EXPENSE & EQUIPMENT: | *** | | *** | | | \$21.521 |
| Supplies & Services | \$21,734 | | \$21,734 | | | \$21,734 |
| Equipment | | | | | | |
| Miscellaneous | | | | | | |
| Assistive Device Program | | | | | | |
| Special Repairs | | | | | | |
| Utilities | | | | | | |
| IRA | | | | | | |
| Mastercard/Visa | | | | | | |
| State General Services | | | | | | |
| Unmet Budget Needs | | | | | | |
| Child Care Center | | | | | | |
| Information Resource & Technology | | | | | | |
| TOTAL OPERATING EXPENSE & EQUIPMENT: | \$21,734 | \$0 | \$21,734 | \$0 | \$0 | \$21,734 |
| TOTAL | \$264,422 | \$9,465 | \$273,887 | \$0 | \$21,708 | \$295,595 |



Associate Vice President for Facilities, Planning, Design, & Construction

500650 (0701)

| 500650 (0701) | 2014-15 Base | 2014-15 Salary Incr. | 2015-16 Base | 2015-16 Base Adj. | 2015-16 RAP 1 | 2015-16 Adj. Base |
|--------------------------------------|--------------|----------------------|--------------|-------------------|---------------|-------------------|
| | FUNDS | FUNDS | FUNDS | FUNDS | FUNDS | FUNDS |
| SALARIES & WAGES: | | | | | | |
| Faculty | | | | | | |
| Non-Faculty | | | | | \$319,728 | \$319,728 |
| Faculty Promotion | | | | | | |
| Non-Faculty & Management Reclass | | | | | | |
| Work Study On/Off Campus | | | | | | |
| TOTAL SALARIES & WAGES: | \$0 | \$0 | \$0 | \$0 | \$319,728 | \$319,728 |
| OPERATING EXPENSE & EQUIPMENT: | | | | | | |
| Supplies & Services | | | | | | |
| Equipment | | | | | | |
| Miscellaneous | | | | | | |
| Assistive Device Program | | | | | | |
| Special Repairs | | | | | | |
| Utilities | | | | | | |
| IRA | | | | | | |
| Mastercard/Visa | | | | | | |
| State General Services | | | | | | |
| Unmet Budget Needs | | | | | | |
| Child Care Center | | | | | | |
| Information Resource & Technology | | | | | | |
| TOTAL OPERATING EXPENSE & EQUIPMENT: | \$0 | \$0 | \$0 | \$0 | \$0 | \$0 |
| TOTAL | \$0 | \$0 | \$0 | \$0 | \$319,728 | \$319,728 |




2015-2016 RESOURCE ALLOCATION ADMINISTRATION AND FINANCE

Business Financial 500105 (0602)

Services

| 500105 (0002) | 2014-15 Base | 2014-15 Salary Incr. | 2015-16 Base | 2015-16 Base Adj. | 2015-16 RAP 1 | 2015-16 Adj. Base |
|--------------------------------------|--------------|----------------------|--------------|-------------------|---------------|-------------------|
| | FUNDS | FUNDS | FUNDS | FUNDS | FUNDS | FUNDS |
| SALARIES & WAGES: | | | | | | |
| Faculty | | | | | | |
| Non-Faculty | \$916,176 | \$22,800 | \$938,976 | | | \$938,976 |
| Faculty Promotion | | | | | | |
| Non-Faculty & Management Reclass | | | | | | |
| Work Study On/Off Campus | | | | | | |
| TOTAL SALARIES & WAGES: | \$916,176 | \$22,800 | \$938,976 | \$0 | \$0 | \$938,976 |
| OPERATING EXPENSE & EQUIPMENT: | | | | | | |
| Supplies & Services | | | | | | |
| Equipment | | | | | | |
| Miscellaneous | | | | | | |
| Assistive Device Program | | | | | | |
| Special Repairs | | | | | | |
| Utilities | | | | | | |
| IRA | | | | | | |
| Mastercard/Visa | | | | | | |
| State General Services | | | | | | |
| Unmet Budget Needs | | | | | | |
| Child Care Center | | | | | | |
| Information Resource & Technology | | | | | | |
| TOTAL OPERATING EXPENSE & EQUIPMENT: | \$0 | \$0 | \$0 | \$0 | \$0 | \$0 |
| TOTAL | \$916,176 | \$22,800 | \$938,976 | \$0 | \$0 | \$938,976 |



Student Financial 500110 (0602) Services

| 500110 (0602) | 2014-15 Base | 2014-15 Salary Incr. | 2015-16 Base | 2015-16 Base Adj. | 2015-16 RAP 1 | 2015-16 Adj. Base |
|--------------------------------------|--------------|----------------------|--------------|-------------------|---------------|-------------------|
| | FUNDS | FUNDS | FUNDS | FUNDS | FUNDS | FUNDS |
| SALARIES & WAGES: | | | | | | |
| Faculty | | | | | | |
| Non-Faculty | \$360,516 | \$10,212 | \$370,728 | | | \$370,728 |
| Faculty Promotion | | | | | | |
| Non-Faculty & Management Reclass | | | | | | |
| Work Study On/Off Campus | | | | | | |
| TOTAL SALARIES & WAGES: | \$360,516 | \$10,212 | \$370,728 | \$0 | \$0 | \$370,728 |
| OPERATING EXPENSE & EQUIPMENT: | | | | | | |
| Supplies & Services | | | | | | |
| Equipment | | | | | | |
| Miscellaneous | | | | | | |
| Assistive Device Program | | | | | | |
| Special Repairs | | | | | | |
| Utilities | | | | | | |
| IRA | | | | | | |
| Mastercard/Visa | | | | | | |
| State General Services | | | | | | |
| Unmet Budget Needs | | | | | | |
| Child Care Center | | | | | | |
| Information Resource & Technology | | | | | | |
| TOTAL OPERATING EXPENSE & EQUIPMENT: | \$0 | \$0 | \$0 | \$0 | \$0 | \$0 |
| TOTAL | \$360,516 | \$10,212 | \$370,728 | \$0 | \$0 | \$370,728 |



2015-2016 RESOURCE ALLOCATION ADMINISTRATION AND FINANCE

Budget
500115 (0602) Administration

| 200112 (0002) | 2014-15 Base | 2014-15 Salary Incr. | 2015-16 Base | 2015-16 Base Adj. | 2015-16 RAP 1 | 2015-16 Adj. Base |
|--------------------------------------|--------------|----------------------|--------------|-------------------|---------------|-------------------|
| | FUNDS | FUNDS | FUNDS | FUNDS | FUNDS | FUNDS |
| SALARIES & WAGES: | | | | | | |
| Faculty | | | | | | |
| Non-Faculty | \$416,424 | \$10,824 | \$427,248 | | \$4,700 | \$431,948 |
| Faculty Promotion | | | | | | |
| Non-Faculty & Management Reclass | | | | | | |
| Work Study On/Off Campus | | | | | | |
| TOTAL SALARIES & WAGES: | \$416,424 | \$10,824 | \$427,248 | \$0 | \$4,700 | \$431,948 |
| OPERATING EXPENSE & EQUIPMENT: | | | | | | |
| Supplies & Services | \$418 | | \$418 | | | \$418 |
| Equipment | | | | | | |
| Miscellaneous | | | | | | |
| Assistive Device Program | | | | | | |
| Special Repairs | | | | | | |
| Utilities | | | | | | |
| IRA | | | | | | |
| Mastercard/Visa | | | | | | |
| State General Services | | | | | | |
| Unmet Budget Needs | | | | | | |
| Child Care Center | | | | | | |
| Information Resource & Technology | | | | | | |
| TOTAL OPERATING EXPENSE & EQUIPMENT: | \$418 | \$0 | \$418 | \$0 | \$0 | \$418 |
| TOTAL | \$416,842 | \$10,824 | \$427,666 | \$0 | \$4,700 | \$432,366 |



2015-2016 RESOURCE ALLOCATION ADMINISTRATION AND FINANCE

Procurement and 500125 (0606) Support Services

| 200122 (0000) | 2014-15 Base | 2014-15 Salary Incr. | 2015-16 Base | 2015-16 Base Adj. | 2015-16 RAP 1 | 2015-16 Adj. Base |
|--------------------------------------|--------------|----------------------|--------------|-------------------|---------------|-------------------|
| | FUNDS | FUNDS | FUNDS | FUNDS | FUNDS | FUNDS |
| SALARIES & WAGES: | | | | | | |
| Faculty | | | | | | |
| Non-Faculty | \$452,736 | \$10,884 | \$463,620 | | \$9,744 | \$473,364 |
| Faculty Promotion | | | | | | |
| Non-Faculty & Management Reclass | | | | | | |
| Work Study On/Off Campus | | | | | | |
| TOTAL SALARIES & WAGES: | \$452,736 | \$10,884 | \$463,620 | \$0 | \$9,744 | \$473,364 |
| OPERATING EXPENSE & EQUIPMENT: | | | | | | |
| Supplies & Services | \$7,880 | | \$7,880 | | | \$7,880 |
| Equipment | | | | | | |
| Miscellaneous | | | | | | |
| Assistive Device Program | | | | | | |
| Special Repairs | | | | | | |
| Utilities | | | | | | |
| IRA | | | | | | |
| Mastercard/Visa | | | | | | |
| State General Services | | | | | | |
| Unmet Budget Needs | | | | | | |
| Child Care Center | | | | | | |
| Information Resource & Technology | | | | | | |
| TOTAL OPERATING EXPENSE & EQUIPMENT: | \$7,880 | \$0 | \$7,880 | \$0 | \$0 | \$7,880 |
| TOTAL | \$460,616 | \$10,884 | \$471,500 | \$0 | \$9,744 | \$481,244 |



2015-2016 RESOURCE ALLOCATION ADMINISTRATION AND FINANCE

500130 (0602) Payroll

| 300130 (0002) | 2014-15 Base | 2014-15 Salary Incr. | 2015-16 Base | 2015-16 Base Adj. | 2015-16 RAP 1 | 2015-16 Adj. Base |
|--------------------------------------|--------------|----------------------|--------------|-------------------|---------------|-------------------|
| | FUNDS | FUNDS | FUNDS | FUNDS | FUNDS | FUNDS |
| SALARIES & WAGES: | | | | | | |
| Faculty | | | | | | |
| Non-Faculty | \$353,072 | \$10,872 | \$363,944 | | | \$363,944 |
| Faculty Promotion | | | | | | |
| Non-Faculty & Management Reclass | | | | | | |
| Work Study On/Off Campus | | | | | | |
| TOTAL SALARIES & WAGES: | \$353,072 | \$10,872 | \$363,944 | \$0 | \$0 | \$363,944 |
| OPERATING EXPENSE & EQUIPMENT: | | | | | | |
| Supplies & Services | \$11,227 | | \$11,227 | | | \$11,227 |
| Equipment | | | | | | |
| Miscellaneous | | | | | | |
| Assistive Device Program | | | | | | |
| Special Repairs | | | | | | |
| Utilities | | | | | | |
| IRA | | | | | | |
| Mastercard/Visa | | | | | | |
| State General Services | | | | | | |
| Unmet Budget Needs | | | | | | |
| Child Care Center | | | | | | |
| Information Resource & Technology | | | | | | |
| TOTAL OPERATING EXPENSE & EQUIPMENT: | \$11,227 | \$0 | \$11,227 | \$0 | \$0 | \$11,227 |
| TOTAL | \$364,299 | \$10,872 | \$375,171 | \$0 | \$0 | \$375,171 |



2015-2016 RESOURCE ALLOCATION ADMINISTRATION AND FINANCE

Human Resources
500400 (0606)

Management

| 300400 (0000) | 2014-15 Base | 2014-15 Salary Incr. | 2015-16 Base | 2015-16 Base Adj. | 2015-16 RAP 1 | 2015-16 Adj. Base |
|--------------------------------------|--------------|----------------------|--------------|-------------------|---------------|-------------------|
| | FUNDS | FUNDS | FUNDS | FUNDS | FUNDS | FUNDS |
| SALARIES & WAGES: | | | | | | |
| Faculty | | | | | | |
| Non-Faculty | \$668,053 | \$19,656 | \$687,709 | | \$153,000 | \$840,709 |
| Faculty Promotion | | | | | | |
| Non-Faculty & Management Reclass | | | | | | |
| Work Study On/Off Campus | | | | | | |
| TOTAL SALARIES & WAGES: | \$668,053 | \$19,656 | \$687,709 | \$0 | \$153,000 | \$840,709 |
| OPERATING EXPENSE & EQUIPMENT: | | | | | | |
| Supplies & Services | | | | | | |
| Equipment | | | | | | |
| Miscellaneous | | | | | | |
| Assistive Device Program | | | | | | |
| Special Repairs | | | | | | |
| Utilities | | | | | | |
| IRA | | | | | | |
| Mastercard/Visa | | | | | | |
| State General Services | | | | | | |
| Unmet Budget Needs | | | | | | |
| Child Care Center | | | | | | |
| Information Resource & Technology | | | | | | |
| TOTAL OPERATING EXPENSE & EQUIPMENT: | \$0 | \$0 | \$0 | \$0 | \$0 | \$0 |
| TOTAL | \$668,053 | \$19,656 | \$687,709 | \$0 | \$153,000 | \$840,709 |



2015-2016 RESOURCE ALLOCATION ADMINISTRATION AND FINANCE

500405 (0606) Equity & Inclusion

| | 2014-15 Base | 2014-15 Salary Incr. | 2015-16 Base | 2015-16 Base Adj. | 2015-16 RAP 1 | 2015-16 Adj. Base |
|--------------------------------------|--------------|----------------------|--------------|-------------------|---------------|-------------------|
| | FUNDS | FUNDS | FUNDS | FUNDS | FUNDS | FUNDS |
| SALARIES & WAGES: | | | | | | |
| Faculty | | | | | | |
| Non-Faculty | \$205,680 | \$5,448 | \$211,128 | | | \$211,128 |
| Faculty Promotion | | | | | | |
| Non-Faculty & Management Reclass | | | | | | |
| Work Study On/Off Campus | | | | | | |
| TOTAL SALARIES & WAGES: | \$205,680 | \$5,448 | \$211,128 | \$0 | \$0 | \$211,128 |
| OPERATING EXPENSE & EQUIPMENT: | | | | | | |
| Supplies & Services | | | | | | |
| Equipment | | | | | | |
| Miscellaneous | | | | | | |
| Assistive Device Program | \$31,225 | | \$31,225 | | | \$31,225 |
| Special Repairs | | | | | | |
| Utilities | | | | | | |
| IRA | | | | | | |
| Mastercard/Visa | | | | | | |
| State General Services | | | | | | |
| Unmet Budget Needs | | | | | | |
| Child Care Center | | | | | | |
| Information Resource & Technology | | | | | | |
| TOTAL OPERATING EXPENSE & EQUIPMENT: | \$31,225 | \$0 | \$31,225 | \$0 | \$0 | \$31,225 |
| TOTAL | \$236,905 | \$5,448 | \$242,353 | \$0 | \$0 | \$242,353 |



2015-2016 RESOURCE ALLOCATION ADMINISTRATION AND FINANCE

Non-Faculty/
Management
500410 (0606)
Reclass

| 200410 (0000) | 2014-15 Base | 2014-15 Salary Incr. | 2015-16 Base | 2015-16 Base Adj. | 2015-16 RAP 1 | 2015-16 Adj. Base |
|--------------------------------------|--------------|----------------------|--------------|-------------------|---------------|-------------------|
| | FUNDS | FUNDS | FUNDS | FUNDS | FUNDS | FUNDS |
| SALARIES & WAGES: | | | | | | |
| Faculty | | | | | | |
| Non-Faculty | | | | | | |
| Faculty Promotion | | | | | | |
| Non-Faculty & Management Reclass | \$44,543 | | \$44,543 | | | \$44,543 |
| Work Study On/Off Campus | | | | | | |
| TOTAL SALARIES & WAGES: | \$44,543 | \$0 | \$44,543 | \$0 | \$0 | \$44,543 |
| OPERATING EXPENSE & EQUIPMENT: | | | | | | |
| Supplies & Services | | | | | | |
| Equipment | | | | | | |
| Miscellaneous | | | | | | |
| Assistive Device Program | | | | | | |
| Special Repairs | | | | | | |
| Utilities | | | | | | |
| IRA | | | | | | |
| Mastercard/Visa | | | | | | |
| State General Services | | | | | | |
| Unmet Budget Needs | | | | | | |
| Child Care Center | | | | | | |
| Information Resource & Technology | | | | | | |
| TOTAL OPERATING EXPENSE & EQUIPMENT: | \$0 | \$0 | \$0 | \$0 | \$0 | \$0 |
| TOTAL | \$44,543 | \$0 | \$44,543 | \$0 | \$0 | \$44,543 |



2015-2016 RESOURCE ALLOCATION ADMINISTRATION AND FINANCE

Environmental Health & Safety (EH&S)

500510 (0707)

| 500510 (0707) | | | | | | (EH&S) |
|--------------------------------------|--------------|----------------------|--------------|-------------------|---------------|-------------------|
| | 2014-15 Base | 2014-15 Salary Incr. | 2015-16 Base | 2015-16 Base Adj. | 2015-16 RAP 1 | 2015-16 Adj. Base |
| | FUNDS | FUNDS | FUNDS | FUNDS | FUNDS | FUNDS |
| SALARIES & WAGES: | | | | | | |
| Faculty | | | | | | |
| Non-Faculty | \$442,180 | \$11,172 | \$453,352 | | | \$453,352 |
| Faculty Promotion | | | | | | |
| Non-Faculty & Management Reclass | | | | | | |
| Work Study On/Off Campus | | | | | | |
| TOTAL SALARIES & WAGES: | \$442,180 | \$11,172 | \$453,352 | \$0 | \$0 | \$453,352 |
| OPERATING EXPENSE & EQUIPMENT: | | | | | | |
| Supplies & Services | \$37,476 | | \$37,476 | | | \$37,476 |
| Equipment | | | | | | |
| Miscellaneous | | | | | | |
| Assistive Device Program | | | | | | |
| Special Repairs | | | | | | |
| Utilities | | | | | | |
| IRA | | | | | | |
| Mastercard/Visa | | | | | | |
| State General Services | | | | | | |
| Unmet Budget Needs | | | | | | |
| Child Care Center | | | | | | |
| Information Resource & Technology | | | | | | |
| TOTAL OPERATING EXPENSE & EQUIPMENT: | \$37,476 | \$0 | \$37,476 | \$0 | \$0 | \$37,476 |
| TOTAL | \$479,656 | \$11,172 | \$490,828 | \$0 | \$0 | \$490,828 |



2015-2016 RESOURCE ALLOCATION ADMINISTRATION AND FINANCE

500515 (0707) EH&S - Bio Safety

| 300313 (0707) | 2014-15 Base | 2014-15 Salary Incr. | 2015-16 Base | 2015-16 Base Adj. | 2015-16 RAP 1 | 2015-16 Adj. Base |
|--------------------------------------|--------------|----------------------|--------------|-------------------|---------------|-------------------|
| | FUNDS | FUNDS | FUNDS | FUNDS | FUNDS | FUNDS |
| SALARIES & WAGES: | | | | | | |
| Faculty | | | | | | |
| Non-Faculty | | | | | | |
| Faculty Promotion | | | | | | |
| Non-Faculty & Management Reclass | | | | | | |
| Work Study On/Off Campus | | | | | | |
| TOTAL SALARIES & WAGES: | \$0 | \$0 | \$0 | \$0 | \$0 | \$0 |
| OPERATING EXPENSE & EQUIPMENT: | | | | | | |
| Supplies & Services | \$3,185 | | \$3,185 | | | \$3,185 |
| Equipment | | | | | | |
| Miscellaneous | | | | | | |
| Assistive Device Program | | | | | | |
| Special Repairs | | | | | | |
| Utilities | | | | | | |
| IRA | | | | | | |
| Mastercard/Visa | | | | | | |
| State General Services | | | | | | |
| Unmet Budget Needs | | | | | | |
| Child Care Center | | | | | | |
| Information Resource & Technology | | | | | | |
| TOTAL OPERATING EXPENSE & EQUIPMENT: | \$3,185 | \$0 | \$3,185 | \$0 | \$0 | \$3,185 |
| TOTAL | \$3,185 | \$0 | \$3,185 | \$0 | \$0 | \$3,185 |



EH&S - Radiation 500520 (0707) Safety

| 300320 (0707) | 2014-15 Base | 2014-15 Salary Incr. | 2015-16 Base | 2015-16 Base Adj. | 2015-16 RAP 1 | 2015-16 Adj. Base |
|--------------------------------------|--------------|----------------------|--------------|-------------------|---------------|-------------------|
| | FUNDS | FUNDS | FUNDS | FUNDS | FUNDS | FUNDS |
| SALARIES & WAGES: | | | | | | |
| Faculty | | | | | | |
| Non-Faculty | | | | | | |
| Faculty Promotion | | | | | | |
| Non-Faculty & Management Reclass | | | | | | |
| Work Study On/Off Campus | | | | | | |
| TOTAL SALARIES & WAGES: | \$0 | \$0 | \$0 | \$0 | \$0 | \$0 |
| OPERATING EXPENSE & EQUIPMENT: | | | | | | |
| Supplies & Services | \$4,777 | | \$4,777 | | | \$4,777 |
| Equipment | | | | | | |
| Miscellaneous | | | | | | |
| Assistive Device Program | | | | | | |
| Special Repairs | | | | | | |
| Utilities | | | | | | |
| IRA | | | | | | |
| Mastercard/Visa | | | | | | |
| State General Services | | | | | | |
| Unmet Budget Needs | | | | | | |
| Child Care Center | | | | | | |
| Information Resource & Technology | | | | | | |
| TOTAL OPERATING EXPENSE & EQUIPMENT: | \$4,777 | \$0 | \$4,777 | \$0 | \$0 | \$4,777 |
| TOTAL | \$4,777 | \$0 | \$4,777 | \$0 | \$0 | \$4,777 |



2015-2016 RESOURCE ALLOCATION ADMINISTRATION AND FINANCE

| 500705 (0707) | 2014-15 Base | 2014-15 Salary Incr. | 2015-16 Base | 2015-16 Base Adj. | 2015-16 RAP 1 | Police 2015-16 Adj. Base |
|--------------------------------------|--------------|----------------------|--------------|-------------------|---------------|-----------------------------|
| | FUNDS | FUNDS | FUNDS | FUNDS | FUNDS | FUNDS |
| SALARIES & WAGES: | | | | | | |
| Faculty | | | | | | |
| Non-Faculty | \$1,864,184 | \$148,284 | \$2,012,468 | | \$186,300 | \$2,198,768 |
| Faculty Promotion | | | | | | |
| Non-Faculty & Management Reclass | | | | | | |
| Work Study On/Off Campus | | | | | | |
| TOTAL SALARIES & WAGES: | \$1,864,184 | \$148,284 | \$2,012,468 | \$0 | \$186,300 | \$2,198,768 |
| OPERATING EXPENSE & EQUIPMENT: | | | | | | |
| Supplies & Services | \$32,013 | | \$32,013 | | | \$32,013 |
| Equipment | | | | | | |
| Miscellaneous | | | | | | |
| Assistive Device Program | | | | | | |
| Special Repairs | | | | | | |
| Utilities | | | | | | |
| IRA | | | | | | |
| Mastercard/Visa | | | | | | |
| State General Services | | | | | | |
| Unmet Budget Needs | | | | | | |
| Child Care Center | | | | | | |
| Information Resource & Technology | | | | | | |
| TOTAL OPERATING EXPENSE & EQUIPMENT: | \$32,013 | \$0 | \$32,013 | \$0 | \$0 | \$32,013 |
| TOTAL | \$1,896,197 | \$148,284 | \$2,044,481 | \$0 | \$186,300 | \$2,230,781 |



2015-2016 RESOURCE ALLOCATION ADMINISTRATION AND FINANCE

500200 (0607)

Administrative
Technology

| 200200 (0007) | 2014-15 Base | 2014-15 Salary Incr. | 2015-16 Base | 2015-16 Base Adj. | 2015-16 RAP 1 | 2015-16 Adj. Base |
|--------------------------------------|--------------|----------------------|--------------|-------------------|---------------|-------------------|
| | FUNDS | FUNDS | FUNDS | FUNDS | FUNDS | FUNDS |
| SALARIES & WAGES: | | | | | | |
| Faculty | | | | | | |
| Non-Faculty | \$555,300 | \$15,024 | \$570,324 | | (\$11,110) | \$559,214 |
| Faculty Promotion | | | | | | |
| Non-Faculty & Management Reclass | | | | | | |
| Work Study On/Off Campus | | | | | | |
| TOTAL SALARIES & WAGES: | \$555,300 | \$15,024 | \$570,324 | \$0 | (\$11,110) | \$559,214 |
| OPERATING EXPENSE & EQUIPMENT: | | | | | | |
| Supplies & Services | | | | | \$40,000 | \$40,000 |
| Equipment | | | | | φ.10,000 | \$ 10,000 |
| Miscellaneous | | | | | | |
| Assistive Device Program | | | | | | |
| Special Repairs | | | | | | |
| Utilities | | | | | | |
| IRA | | | | | | |
| Mastercard/Visa | | | | | | |
| State General Services | | | | | | |
| Unmet Budget Needs | | | | | | |
| Child Care Center | | | | | | |
| Information Resource & Technology | | | | | | |
| TOTAL OPERATING EXPENSE & EQUIPMENT: | \$0 | \$0 | \$0 | \$0 | \$40,000 | \$40,000 |
| TOTAL | \$555,300 | \$15,024 | \$570,324 | \$0 | \$28,890 | \$599,214 |



2015-2016 RESOURCE ALLOCATION ADMINISTRATION AND FINANCE

500205 (0606) One Card

| 200202 (0000) | 2014-15 Base | 2014-15 Salary Incr. | 2015-16 Base | 2015-16 Base Adj. | 2015-16 RAP 1 | 2015-16 Adj. Base |
|--------------------------------------|--------------|----------------------|--------------|-------------------|---------------|-------------------|
| | FUNDS | FUNDS | FUNDS | FUNDS | FUNDS | FUNDS |
| SALARIES & WAGES: | | | | | | |
| Faculty | | | | | | |
| Non-Faculty | \$86,916 | \$4,584 | \$91,500 | | | \$91,500 |
| Faculty Promotion | | | | | | |
| Non-Faculty & Management Reclass | | | | | | |
| Work Study On/Off Campus | | | | | | |
| TOTAL SALARIES & WAGES: | \$86,916 | \$4,584 | \$91,500 | \$0 | \$0 | \$91,500 |
| OPERATING EXPENSE & EQUIPMENT: | | | | | | |
| Supplies & Services | | | | | | |
| Equipment | | | | | | |
| Miscellaneous | | | | | | |
| Assistive Device Program | | | | | | |
| Special Repairs | | | | | | |
| Utilities | | | | | | |
| IRA | | | | | | |
| Mastercard/Visa | | | | | | |
| State General Services | | | | | | |
| Unmet Budget Needs | | | | | | |
| Child Care Center | | | | | | |
| Information Resource & Technology | | | | | | |
| TOTAL OPERATING EXPENSE & EQUIPMENT: | \$0 | \$0 | \$0 | \$0 | \$0 | \$0 |
| TOTAL | \$86,916 | \$4,584 | \$91,500 | \$0 | \$0 | \$91,500 |



2015-2016 RESOURCE ALLOCATION ADMINISTRATION AND FINANCE

Shipping and 500530 (0606) Receiving

| 200250 (0000) | 2014-15 Base | 2014-15 Salary Incr. | 2015-16 Base | 2015-16 Base Adj. 2015-16 RAP 1 | | 2015-16 Adj. Base |
|--------------------------------------|--------------|----------------------|--------------|---------------------------------|-------------|-------------------|
| | FUNDS | FUNDS | FUNDS | FUNDS | FUNDS | FUNDS |
| SALARIES & WAGES: | | | | | | |
| Faculty | | | | | | |
| Non-Faculty | \$155,992 | \$1,956 | \$157,948 | | (\$157,948) | |
| Faculty Promotion | | | | | | |
| Non-Faculty & Management Reclass | | | | | | |
| Work Study On/Off Campus | | | | | | |
| TOTAL SALARIES & WAGES: | \$155,992 | \$1,956 | \$157,948 | \$0 | (\$157,948) | \$0 |
| | | | | | | |
| OPERATING EXPENSE & EQUIPMENT: | | | | | | |
| Supplies & Services | \$10,008 | | \$10,008 | | (\$10,008) | |
| Equipment | | | | | | |
| Miscellaneous | | | | | | |
| Assistive Device Program | | | | | | |
| Special Repairs | | | | | | |
| Utilities | | | | | | |
| IRA | | | | | | |
| Mastercard/Visa | | | | | | |
| State General Services | | | | | | |
| Unmet Budget Needs | | | | | | |
| Child Care Center | | | | | | |
| Information Resource & Technology | | | | | | |
| TOTAL OPERATING EXPENSE & EQUIPMENT: | \$10,008 | \$0 | \$10,008 | \$0 | (\$10,008) | \$0 |
| TOTAL | \$166,000 | \$1,956 | \$167,956 | \$0 | (\$167,956) | \$0 |



2015-2016 RESOURCE ALLOCATION ADMINISTRATION AND FINANCE

500535 (0606) Property Management

| 240222 (4404) | 2014-15 Base | 2014-15 Salary Incr. | 2015-16 Base | 2015-16 Base Adj. 2015-16 RAP 1 | | 2015-16 Adj. Base |
|--------------------------------------|--------------|----------------------|--------------|---------------------------------|-----------|-------------------|
| | FUNDS | FUNDS | FUNDS | FUNDS | FUNDS | FUNDS |
| SALARIES & WAGES: | | | | | | |
| Faculty | | | | | | |
| Non-Faculty | \$153,016 | \$5,160 | \$158,176 | | \$1,484 | \$159,660 |
| Faculty Promotion | | | | | | |
| Non-Faculty & Management Reclass | | | | | | |
| Work Study On/Off Campus | | | | | | |
| TOTAL SALARIES & WAGES: | \$153,016 | \$5,160 | \$158,176 | \$0 | \$1,484 | \$159,660 |
| | | | | | | |
| OPERATING EXPENSE & EQUIPMENT: | | | | | | |
| Supplies & Services | \$1,958 | | \$1,958 | | (\$1,484) | \$474 |
| Equipment | | | | | | |
| Miscellaneous | | | | | | |
| Assistive Device Program | | | | | | |
| Special Repairs | | | | | | |
| Utilities | | | | | | |
| IRA | | | | | | |
| Mastercard/Visa | | | | | | |
| State General Services | | | | | | |
| Unmet Budget Needs | | | | | | |
| Child Care Center | | | | | | |
| Information Resource & Technology | | | | | | |
| TOTAL OPERATING EXPENSE & EQUIPMENT: | \$1,958 | \$0 | \$1,958 | \$0 | (\$1,484) | \$474 |
| TOTAL | \$154,974 | \$5,160 | \$160,134 | \$0 | \$0 | \$160,134 |



2015-2016 RESOURCE ALLOCATION ADMINISTRATION AND FINANCE

500540 (0606) Mail Services

| 200240 (0000) | 2014-15 Base | 2014-15 Salary Incr. | 2015-16 Base | 2015-16 Base Adj. | 2015-16 Base Adj. 2015-16 RAP 1 | |
|--------------------------------------|--------------|----------------------|--------------|-------------------|---------------------------------|-------|
| | FUNDS | FUNDS | FUNDS | FUNDS | FUNDS | FUNDS |
| SALARIES & WAGES: | | | | | | |
| Faculty | | | | | | |
| Non-Faculty | \$138,627 | \$6,288 | \$144,915 | | (\$144,915) | |
| Faculty Promotion | | | | | | |
| Non-Faculty & Management Reclass | | | | | | |
| Work Study On/Off Campus | | | | | | |
| TOTAL SALARIES & WAGES: | \$138,627 | \$6,288 | \$144,915 | \$0 | (\$144,915) | \$0 |
| | | | | | | |
| OPERATING EXPENSE & EQUIPMENT: | | | | | | |
| Supplies & Services | \$2,106 | | \$2,106 | | (\$2,106) | |
| Equipment | | | | | | |
| Miscellaneous | | | | | | |
| Assistive Device Program | | | | | | |
| Special Repairs | | | | | | |
| Utilities | | | | | | |
| IRA | | | | | | |
| Mastercard/Visa | | | | | | |
| State General Services | | | | | | |
| Unmet Budget Needs | | | | | | |
| Child Care Center | | | | | | |
| Information Resource & Technology | | | | | | |
| TOTAL OPERATING EXPENSE & EQUIPMENT: | \$2,106 | \$0 | \$2,106 | \$0 | (\$2,106) | \$0 |
| TOTAL | \$140,733 | \$6,288 | \$147,021 | \$0 | (\$147,021) | \$0 |



2015-2016 RESOURCE ALLOCATION ADMINISTRATION AND FINANCE

500541 (0606) Distribution Center

| | 2014-15 Base | 2014-15 Salary Incr. | 2015-16 Base | 2015-16 Base Adj. 2015-16 RAP 1 | | 2015-16 Adj. Base |
|--------------------------------------|--------------|----------------------|--------------|---------------------------------|-----------|-------------------|
| | FUNDS | FUNDS | FUNDS | FUNDS | FUNDS | FUNDS |
| SALARIES & WAGES: | | | | | | |
| Faculty | | | | | | |
| Non-Faculty | | | | | \$351,403 | \$351,403 |
| Faculty Promotion | | | | | | |
| Non-Faculty & Management Reclass | | | | | | |
| Work Study On/Off Campus | | | | | | |
| TOTAL SALARIES & WAGES: | \$0 | \$0 | \$0 | \$0 | \$351,403 | \$351,403 |
| | | | | | | |
| OPERATING EXPENSE & EQUIPMENT: | | | | | | |
| Supplies & Services | | | | | \$12,114 | \$12,114 |
| Equipment | | | | | | |
| Miscellaneous | | | | | | |
| Assistive Device Program | | | | | | |
| Special Repairs | | | | | | |
| Utilities | | | | | | |
| IRA | | | | | | |
| Mastercard/Visa | | | | | | |
| State General Services | | | | | | |
| Unmet Budget Needs | | | | | | |
| Child Care Center | | | | | | |
| Information Resource & Technology | | | | | | |
| TOTAL OPERATING EXPENSE & EQUIPMENT: | \$0 | \$0 | \$0 | \$0 | \$12,114 | \$12,114 |
| TOTAL | \$0 | \$0 | \$0 | \$0 | \$363,517 | \$363,517 |

RAP-1 REDISTRIBUTION WITHIN BASE

| CALIFORNIA STATE UNIVERSITY, LOS ANO | GELES | | | | | | | |
|--------------------------------------|--------------------|----------|---------|----|-------|--|--|--|
| 2015-2016 RESOURCE ALLOCATION PLAN | | | | | | | | |
| RAP-1: REDISTRIBUTION WITHIN BASE | | | | | | | | |
| | | | | | | | | |
| | | | | | | | | |
| Administration and Finance | 500000/VPA & CFO | | | _ | | | | |
| Division | Department ID/Name | | Program | | | | | |
| | | | | | | | | |
| Mae Santos, AVPAF | | 09/04/15 | 1 | OF | 1 | | | |
| Prepared By/Title | | Date | Page | | Pages | | | |
| | | | | | | | | |

| UNIT | UNIT | | | |
|-----------|------------------------------|------------------------------|-------------|----------------|
| FROM | ТО | ACCT # DESCRIPTION | FUNDING | NOTES |
| VPA & CFO | Distribution Center | 660830 Supplies and Services | (\$48,540) | * ** |
| VPA & CFO | Planning and Construction | 660830 Supplies and Services | (\$65,424) | * ** |
| VPA & CFO | AVP FPD&C | 660830 Supplies and Services | (\$85,008) | * ** |
| VPA & CFO | Administrative Technology | 660830 Supplies and Services | (\$28,890) | |
| VPA & CFO | HRM | 660830 Supplies and Services | (\$153,000) | * ** |
| VPA & CFO | Planning and Construction | 660830 Supplies and Services | (\$125,004) | |
| VPA & CFO | F&S | 660830 Supplies and Services | (\$266,286) | * ** |
| VPA & CFO | Budget Administration | 660830 Supplies and Services | (\$4,700) | |
| VPA & CFO | Procurement | 660830 Supplies and Services | (\$9,744) | Budget Augment |
| VPA & CFO | AVP FPD&C | 660830 Supplies and Services | (\$66,000) | Salary Support |
| VPA & CFO | Police | 660830 Supplies and Services | (\$138,000) | Salary Support |
| VPA & CFO | AVPAF | 660830 Supplies and Services | (\$7,900) | Budget Augment |
| | | | | |
| | | Total | (\$998,496) | |

| CALIFORNIA STATE UNIVERSITY, LOS ANGELES | | | | | | | | |
|--|--------------------|----------|---------|------|-------|---|--|--|
| 2015-2016 RESOURCE ALLOCATION PLAN | | | | | | | | |
| RAP-1: REDISTRIBUTION WITHIN BASE | | | | | | | | |
| | | | | | | | | |
| 15. | 500015/17/19/ | | | | | | | |
| Administration and Finance | 500015/Utilities | | | _ | | | | |
| Division | Department ID/Name | | Program | | | | | |
| | | | | | | | | |
| Mae Santos/AVPAF | | 10/30/15 | 1 | _OF_ | 1 | • | | |
| Prepared By/Title | | Date | Page | | Pages | - | | |
| | | | | | | | | |

| TO ACCT # DESCRIPTION FUNDIG NO VIbilities Utilities 660830 Supplies and Services (\$250,000) Subject of the subjec | | | | | | | UNIT | | UNIT |
|---|------|-----|--------------------------|---------|------------------------------|--------|------------------------|---|------------------------|
| Julities Utilities 660876 Elevator Repairs (\$.250,000) Columbia | OTES | NOT | FUNDING | RIPTION | <u> </u> | ACCT# | <u> </u> | | FROM |
| | | | (\$250,000) \$250,000 | ces | Supplies and Elevator Rer | 660876 | Utilities Itilities | S | Utilities Utilities |
| | | | Ψ230,000 | | Lievator Rep | 000070 | Junites | 3 | Junics |
| | | | | | | | | | |
| | | | | | | | | | |
| | | | | | | | | | |
| | | | | | | | | | |
| | | | | | | | | | |
| | | | | | | | | | |
| | | | | | | | | | |
| | | | | | | | | | |
| | | | | | | | | | |
| | | | | | | | | | |
| | | | | | | | | | |
| | | | | | | | | | |
| | | | | | | | | | |
| | | | | | | | | | |
| | | | | | | | | | |
| | | | | | | | | | |
| | | | | | | | | | |
| | | | | | | | | | |
| | | | | | | | | | |
| | | | | | | | | | |
| | | | | | | | | | |
| | | | | | | | | | |
| | | | | | | | | | |
| | | | | | | | | | |
| | | | | | | | | | |
| | | | | | | | | | |
| | | | | | | | | | |
| | | | | | | | | | |
| | | | | | | | | | |
| | | | | | | | | | |
| Total \$0 | | | | | | | | | |

| CALIFORNIA STATE UNIVERSITY, LOS ANGELI | ES | | | | | |
|--|--------------------|----------|---------|------|-------|--|
| 2015-2016 RESOURCE ALLOCATION PLAN | | | | | | |
| RAP-1: REDISTRIBUTION WITHIN BASE | | | | | | |
| | | | | | | |
| | | | | | | |
| Administration and Finance | 500100/AVPAF | | | _ | | |
| Division | Department ID/Name | | Program | | | |
| | | | | | | |
| John Tcheng/Associate Director of University Budgets | <u> </u> | 10/19/15 | 1 | _OF_ | 1 | |
| Prepared By/Title | | Date | Page | | Pages | |
| | | | | | | |

| FROM TO ACCT # DESCRIPTION FUNDING NOTES VPA & CFO AVPAF 601854 Non-Faculty \$7,900 Budget Augment | LINE | TINITE | | | |
|---|---------------------------|---------------------|--|-----------------|----------------------|
| VPA & CFO AVPAF 601854 Non-Faculty \$7,900 Budget Augment | FROM | TO | ACCT# DESCRIPTION | FUNDING | NOTES |
| | UNIT FROM VPA & CFO | UNIT TO AVPAF | ACCT # DESCRIPTION 601854 Non-Faculty | FUNDING \$7,900 | NOTES Budget Augment |
| Total \$7,900 | | | | | |

| CALIFORNIA STATE UNIVERSITY, LOS ANGELI | ES | | | | | |
|--|------------------------------|----------|---------|-----|-------|--|
| 2015-2016 RESOURCE ALLOCATION PLAN | | | | | | |
| RAP-1: REDISTRIBUTION WITHIN BASE | | | | | | |
| | | | | | | |
| | | | | | | |
| Administration and Finance | 500115/Budget Administration | | | _ | | |
| Division | Department ID/Name | | Program | | | |
| | | | | | | |
| John Tcheng/Associate Director of University Budgets | | 10/19/15 | 1 | OF_ | 1 | |
| Prepared By/Title | | Date | Page | | Pages | |
| | | | | | | |

| | INIT | | | |
|---------------------------|---------------------|---------------------------------------|------------------------|----------------------|
| FROM | TO | ACCT # DESCRIPTION | FUNDING | NOTES |
| UNIT FROM VPA & CFO | UNIT TO Budget Adm. | ACCT # DESCRIPTION 601854 Non-Faculty | FUNDING \$4,700 | NOTES Budget Augment |
| | | Total | \$4,700 | |

| CALIFORNIA STATE UNIVERSITY, LOS ANGELI | ES | | | | | |
|--|---|----------|---------|-----|-------|--|
| 2015-2016 RESOURCE ALLOCATION PLAN | | | | | | |
| RAP-1: REDISTRIBUTION WITHIN BASE | | | | | | |
| | | | | | | |
| | | | | | | |
| Administration and Finance | 500125/Procurement and Support Services | | | _ | | |
| Division | Department ID/Name | | Program | | | |
| | | | | | | |
| John Tcheng/Associate Director of University Budgets | 1 | 10/19/15 | 1 | OF_ | 1 | |
| Prepared By/Title | | Date | Page | | Pages | |
| | | | | | | |

| LINE | INIT | | | |
|---------------------------|---------------------|---------------------------------------|--------------------|----------------------|
| FROM | TO | ACCT# DESCRIPTION | FUNDING | NOTES |
| UNIT FROM VPA & CFO | UNIT TO Procurement | ACCT # DESCRIPTION 601854 Non-Faculty | FUNDING \$9,744 | NOTES Budget Augment |
| | | Total | \$9,744 | |

| CALIFORNIA STATE UNIVERSITY, | LOS ANGELES | | | | |
|--------------------------------|----------------------------------|----------|---------|------|-------|
| 2015-2016 RESOURCE ALLOCATION | PLAN | | | | |
| RAP-1: REDISTRIBUTION WITHIN 1 | BASE | | | | |
| | | | | | |
| | | | | | |
| Administration and Finance | 500200/Administrative Technology | | | | |
| Division | Department ID/Name | | Program | | |
| | | | | | |
| Susan Cortez/ITC | | 09/15/15 | 1 | _OF_ | 1 |
| Prepared By/Title | | Date | Page | | Pages |
| | | | | | |

| UNIT | UNIT | | | |
|-----------|-----------|----------------------------|------------|--------------------|
| FROM | ТО | ACCT # DESCRIPTION | FUNDING | NOTES |
| Adm. Tech | Adm. Tech | 601854 Non-Faculty | (\$40,000) | Budget Realignment |
| Adm. Tech | Adm. Tech | 660830 Supplies & Services | \$40,000 | Budget Realignment |
| VPA & CFO | Adm. Tech | 601854 Non-Faculty | \$28,890 | Salary Support |
| | | | | |
| | | | | |
| | | | | |
| | | | | |
| | | | | |
| | | | | |
| | | | | |
| | | | | |
| | | | | |
| | | | | |
| | | | | |
| | | | | |
| | | | | |
| | | | | |
| | | | | |
| | | | | |
| | | | | |
| | | | | |
| | | | | |
| | | | | |
| | | | | |
| | | | | |
| | | | | |
| | | | | |
| | | | | |
| | | | | |
| | | | | |
| | | | | |
| | | | | |
| | | | | |
| | | | | |
| | | | | |
| | | | | |
| | | | | |
| | | | | |
| | | | | |
| | | | | |
| | | | | |
| | | | | |
| | | | | |
| | | | | |
| | | | | |
| | | | | |
| | | | | |
| | | | | |
| | | | | |
| | | Total | \$28,890 | |

| CALIFORNIA STATE UNIVERSITY, LOS | ANGELES | | | | | |
|--|----------------------------|----------|---------|------|-------|--|
| 2015-2016 RESOURCE ALLOCATION PLA | AN | | | | | |
| RAP-1: REDISTRIBUTION WITHIN BASI | Ξ | | | | | |
| | | | | | | |
| | | | | | | |
| Administration and Finance | 500300/Facilities Services | | _ | _ | | |
| Division | Department ID/Name | | Program | | | |
| | | | | | | |
| John Tcheng/Associate Director of University | y Budgets | 10/19/15 | 1 | _OF_ | 1 | |
| Prepared By/Title | | Date | Page | | Pages | |
| | | | | | | |

| UNIT | UNIT | | | |
|---------------------------|---------------------|--------------------------------------|----------------------|------------------------------------|
| FROM | ТО | ACCT # DESCRIPTION | FUNDING | NOTES |
| UNIT FROM VPA & CFO | Facilities Services | ACCT# DESCRIPTION 601854 Non-Faculty | FUNDING \$266,286 | NOTES Staff and Student Assistants |
| | | | | |
| | | Total | \$266,286 | |

| CALIFORNIA STATE UNIVERSITY, I | OS ANGELES | | | | | |
|---|-----------------------------------|----------|---------|------|-------|---|
| 2015-2016 RESOURCE ALLOCATION | PLAN | | | | | |
| RAP-1: REDISTRIBUTION WITHIN B | ASE | | | | | |
| | | | | | | |
| | | | | | | |
| Administration and Finance | 500400/Human Resources Management | | _ | _ | | |
| Division | Department ID/Name | | Program | | | |
| | | | | | | |
| John Tcheng/Associate Director of Unive | rsity Budgets | 09/18/15 | 1 | _OF_ | 1 | _ |
| Prepared By/Title | | Date | Page | | Pages | _ |
| | | | | | | |

| UNIT | UNIT | | | |
|-------------------|-----------|---------------------------------------|-----------|----------------------------|
| FROM VPA & CFO | TO HRM | ACCT # DESCRIPTION 601854 Non-Faculty | FUNDING | NOTES Administrator I & II |
| VPA & CFO | IIKW | 001834 Non-Faculty | \$153,000 | Administrator 1 & 11 |
| | | | | |
| | | | | |
| | | | | |
| | | | | |
| | | | | |
| | | | | |
| | | | | |
| | | | | |
| | | | | |
| | | | | |
| | | | | |
| | | | | |
| | | | | |
| | | | | |
| | | | | |
| | | | | |
| | | | | |
| | | | | |
| | | | | |
| | | | | |
| | | | | |
| | | | | |
| | | | | |
| | | | | |
| | | | | |
| | | | | |
| | | | | |
| | | | | |
| | | | | |
| | | | | |
| | | Total | \$153,000 | |

| CALIFORNIA STATE UNIVERSITY, LOS AN | GELES | | | | |
|--|-------------------------------|----------|---------|-----|-------|
| 2015-2016 RESOURCE ALLOCATION PLAN | | | | | |
| RAP-1: REDISTRIBUTION WITHIN BASE | | | | | |
| | | | | | |
| | | | | | |
| Administration and Finance | 500530 / Shipping & Receiving | | | • | |
| Division | Department ID/Name | | Program | | |
| | | | | | |
| Albert Frías / Administrative Analyst/Specialist | _ | 09/18/15 | 1 | OF_ | 1 |
| Prepared By/Title | | Date | Page | | Pages |
| | | | | | |

| LINITE | T TRITYE | | | | |
|---|---------------------|--------|-------------|---------------------------|-------------------------|
| UNIT FROM | UNIT TO | ACCT# | DESCRIPTION | FUNDING | NOTES |
| Shipping and Receiving Shipping and Receiving | Distribution Center | 601854 | Non-Faculty | (\$157,948) (\$10,008) | Transfer due to merger. |
| | | | | | |
| | | | | | |
| | | | | | |
| | | | | | |
| | | | | | |
| | | | | | |
| | | | | | |
| | | | | | |
| | | | | | |
| | | | | | |
| | | | | | |
| | | | Total | (\$167,956) | |

| CALIFORNIA STATE UNIVERSITY, LOS ANG | ELES | | | | | |
|--------------------------------------|-----------------------------|-----------|---------|-----|-------|--|
| 2015-2016 RESOURCE ALLOCATION PLAN | | | | | | |
| RAP-1: REDISTRIBUTION WITHIN BASE | | | | | | |
| | | | | | | |
| | | | | | | |
| Administration and Finance | 500535/ Property Management | | | _ | | |
| Division | Department ID/Name | | Program | | | |
| | | | | | | |
| Thomas Leung/University Contoller | | 9/18/2015 | 1 | OF_ | 1 | |
| Prepared By/Title | | Date | Page | _ | Pages | |
| | | | | | | |

| UNIT | UNIT | | | |
|---------------------|---------------------|----------------------------|-----------|-------|
| FROM | TO | ACCT # DESCRIPTION | FUNDING | NOTES |
| Property Management | Property Management | 660830 Supplies & services | (\$1,484) | |
| Property Management | Property Management | 601854 Non-Faculty | \$1,484 | |
| | | | | |
| | | | | |
| | | | | |
| | | | | |
| | | | | |
| | | | | |
| | | | | |
| | | | | |
| | | | | |
| | | | | |
| | | | | |
| | | | | |
| | | | | |
| | | | | |
| | | | | |
| | | | | |
| | | | | |
| | | | | |
| | | | | |
| | | | | |
| | | | | |
| | | | | |
| | | | | |
| | | | | |
| | | | | |
| | | | | |
| | | | | |
| | | Total | \$0 | |

| CALIFORNIA STATE UNIVERSITY, LO | OS ANGELES | | | |
|---|------------------------|----------|---------|-------|
| 2015-2016 RESOURCE ALLOCATION F | PLAN | | | |
| RAP-1: REDISTRIBUTION WITHIN BA | ASE | | | |
| | | | | |
| 1 | 500540 /35 D.G. | | | |
| Administration and Finance | 500540 / Mail Services | | | |
| Division | Department ID/Name | | Program | |
| | | | | |
| Albert Frías / Administrative Analyst/Spe | cialist | 09/18/15 | 1 (| OF 1 |
| Prepared By/Title | | Date | Page | Pages |
| | | | | |

| UNIT | UNIT | | | |
|---------------|---------------------|------------------------------|-------------|-------------------------|
| FROM | TO | ACCT # DESCRIPTION | FUNDING | NOTES |
| Mail Services | Distribution Center | 601854 Non-Faculty | (\$144,915) | Transfer due to merger. |
| Mail Services | Distribution Center | 660830 Supplies and Services | (\$2,106) | Transfer due to merger. |
| | | | | |
| | | | | |
| | | | | |
| | | | | |
| | | | | |
| | | | | |
| | | | | |
| | | | | |
| | | | | |
| | | | | |
| | | | | |
| | | | | |
| | | | | |
| | | | | |
| | | | | |
| | | | | |
| | | | | |
| | | | | |
| | | | | |
| | | | | |
| | | | | |
| | | | | |
| | | | | |
| | | | | |
| | | | | |
| | | | | |
| | | | | |
| | | | | |
| | | | | |
| | | | | |
| | | | | |
| | | | | |
| | | Tatal | (\$147.001) | |
| | | Total | (\$147,021) | |

| CALIFORNIA STATE UNIVERSITY, LOS ANO | GELES | | | | |
|--|------------------------------|-----------|---------|------|-------|
| 2015-2016 RESOURCE ALLOCATION PLAN | | | | | |
| RAP-1: REDISTRIBUTION WITHIN BASE | | | | | |
| | | | | | |
| | | | | | |
| Administration and Finance | 500541 / Distribution Center | | | _ | |
| Division | Department ID/Name | | Program | | |
| | | | | | |
| Albert Frías / Administrative Analyst/Specialist | | 9/11/2015 | 1 | _OF_ | 1 |
| Prepared By/Title | | Date | Page | | Pages |
| | | | | | |

| UNIT | UNIT | | | | |
|----------------------|---------------------|--------|-----------------------|----------------|-------------------------|
| FROM | ТО | ACCT# | DESCRIPTION | FUNDING | NOTES |
| Shipping & Receiving | Distribution Center | | Non-Faculty | \$157,948 | Transfer due to merger. |
| Mail Services | Distribution Center | 601854 | Non-Faculty | \$144,915 | Transfer due to merger. |
| Shipping & Receiving | Distribution Center | 660830 | Supplies and Services | \$10,008 | Transfer due to merger. |
| Mail Services | Distribution Center | 660830 | Supplies and Services | \$2,106 | Transfer due to merger. |
| VPA & CFO | Distribution Center | 601854 | Non-Faculty | \$48,540 | Salary Support |
| | | | | | |
| | | | | | |
| | | | | | |
| | | | | | |
| | | | | | |
| | | | | | |
| | | | | | |
| | | | | | |
| | | | | | |
| | | | | | |
| | | | | | |
| | | | | | |
| | | | | | |
| | | | | | |
| | | | | | |
| | | | | | |
| | | | | | |
| | | | | | |
| | | | | | |
| | | | | | |
| | | | | | |
| | | | | | |
| | | | | | |
| | | | | | |
| | | | | | |
| | | | | | |
| | | | | | |
| | | | | | |
| | | | | | |
| | | | | | |
| | | | | | |
| | | | | | |
| | | | | | |
| | | | Total | \$363,517 | |
| | | | 1 Ottal | ψυυυ,υ17 | |

| CALIFORNIA STATE UNIVERSITY, LOS ANG | ELES | | | | |
|--------------------------------------|---|----------|---------|------|-------|
| 2015-2016 RESOURCE ALLOCATION PLAN | | | | | |
| RAP-1: REDISTRIBUTION WITHIN BASE | | | | | |
| | | | | | |
| | | | | | |
| Administration and Finance | 500600/Planning, Design, and Construction | | | _ | |
| Division | Department ID/Name | | Program | | |
| Mae Santos/AVPAF | | 09/16/15 | 1 | OF | 1 |
| | | 09/10/15 | | _OF_ | |
| Prepared By/Title | | Date | Page | | Pages |
| | | | | | |

| UNIT | UNIT | | | |
|---------------------------|---------------------------|--------------------|-------------|--------------------|
| FROM | TO | ACCT # DESCRIPTION | FUNDING | NOTES |
| VPA & CFO | Planning and Construction | 601854 Non-Faculty | \$65,424 | Salary Support |
| VPA & CFO | Planning and Construction | 601854 Non-Faculty | \$125,004 | Salary Support |
| Planning and Construction | AVP FPD&C | 601854 Non-Faculty | (\$168,720) | Budget Realignment |
| | | | | |
| | | | | |
| | | | | |
| | | | | |
| | | | | |
| | | | | |
| | | | | |
| | | | | |
| | | | | |
| | | | | |
| | | | | |
| | | | | |
| | | | | |
| | | | | |
| | | | | |
| | | | | |
| | | | | |
| | | | | |
| | | | | |
| | | | | |
| | | | | |
| | | | | |
| | | | | |
| | | | | |
| | | | | |
| | | | | |
| | | | | |
| | | | | |
| | | | | |
| | | | | |
| | | | | |
| | | | | |
| | | | | |
| | | | | |
| | | | | |
| | | Total | \$21.709 | |
| | | Total | \$21,708 | |

| CALIFORNIA STATE UNIVERSITY, LOS | SANGELES | | | | |
|---|--------------------------------------|--------------------------|---------|-----|-------|
| 2015-2016 RESOURCE ALLOCATION PL | AN | | | | |
| RAP-1: REDISTRIBUTION WITHIN BAS | SE | | | | |
| | | | | | |
| | | | | | |
| Administration and Finance | 500650/AVP for Facilities, Planning, | Design, and Construction | | _ | |
| Division | Department ID/Name | | Program | | |
| | | | | | |
| Mae Santos/AVPAF | | 10/15/15 | 1 | OF_ | 1 |
| Prepared By/Title | | Date | Page | | Pages |
| | | | | | |

| UNIT | UNIT | | | |
|-------------------------|-----------|--------------------|-----------|--------------------|
| FROM | TO | ACCT # DESCRIPTION | FUNDING | NOTES |
| Planning & Construction | AVP FPD&C | 601854 Non-Faculty | \$168,720 | Budget Realignment |
| VPA & CFO | AVP FPD&C | 601854 Non-Faculty | \$85,008 | Salary Support |
| VPA & CFO | AVP FPD&C | 601854 Non-Faculty | \$66,000 | Salary Support |
| | | | | |
| | | | | |
| | | | | |
| | | | | |
| | | | | |
| | | | | |
| | | | | |
| | | | | |
| | | | | |
| | | | | |
| | | | | |
| | | | | |
| | | | | |
| | | | | |
| | | | | |
| | | | | |
| | | | | |
| | | | | |
| | | | | |
| | | | | |
| | | | | |
| | | | | |
| | | | | |
| | | | | |
| | | | | |
| | | | | |
| | | | | |
| | | | | |
| | | | | |
| | | | | |
| | | | | |
| | | | | |
| | | | | |
| | | T-4-1 | \$210.720 | |
| | | Total | \$319,728 | |

| CALIFORNIA STATE UNIVERSITY, | LOS ANGELES | | | | | |
|--------------------------------|--------------------|----------|---------|----|-------|---|
| 2015-2016 RESOURCE ALLOCATION | I PLAN | | | | | |
| RAP-1: REDISTRIBUTION WITHIN 1 | BASE | | | | | |
| | | | | | | |
| Administration and Finance | 500705/Police | | | | | |
| Administration and Finance | | | D | _ | | |
| Division | Department ID/Name | | Program | | | |
| Mae Santos/AVPAF | | 09/16/15 | 1 | OF | 1 | |
| Prepared By/Title | | Date | Page | | Pages | • |
| , | | | | | | |

| UNIT FROM | UNIT TO | ACCT # DESCRIPTION | FUNDING | NOTES |
|------------------------------|------------------|--|-----------------------|-------|
| University-Wide VPA & CFO | Police Police | 601854 Non-Faculty 601854 Non-Faculty | \$48,300 \$138,000 | |
| | | | | |
| | | | | |
| | | | | |
| | | | | |
| | | | | |
| | | | | |
| | | | | |
| | | | | |
| | | | | |
| | | | | |
| | | | | |
| | | | | |
| | | | | |
| | | | | |
| | | | | |
| | | | | |
| | | | | |
| | | | | |
| | | Total | \$186,300 | |

RAP-4 REVENUE PROGRAM

| CALIFORNIA STATE UNIVE | | | | | |
|---|---|-----------|-----------|---------|---------|
| 2015-2016 RESOURCE ALLO | CATION PLAN | | | | |
| RAP-4: REVENUE PROGRAM | Í | | | | |
| | | | | | |
| | | | | | |
| | | | | | |
| Administration and Finance | 500125 / Procurement | | | | |
| | 500125 / Procurement Department ID/Name | | Program | _ | Project |
| Administration and Finance Division Albert Frías / Administrative A | Department ID/Name | 9/14/2015 | Program 1 | - OF | Project |

| repared By/Title | Date | 1 age | 1 ages |
|-------------------------------------|----------------|------------|-------------|
| ESTIMA | TE/UTILIZATION | | |
| | | | |
| | | | |
| 1. Source of Revenue | | | |
| a. OfficeMax/Staples Chargebacks | | | (\$111,200) |
| | | | |
| 2. Utilization of Funds | | | |
| a. Salaries and Wages | | | \$58,300 |
| Management & Supervisory | : | \$0 | |
| Staff Salaries | \$19,30 | 00 | |
| Temporary Help | : | \$0 | |
| Overtime | \$5,00 | 00 | |
| Travel | \$1,00 | | |
| Conferences | \$2,00 | | |
| Hazardous Waste | \$5,00 | | |
| Copier | \$2,00 | | |
| Student Assistant | \$24,00 | | |
| | \$58,30 | 00 | |
| b. Operating Expense | | | \$52,900 |
| Supplies & Services | \$52,90 | | |
| Equipment | | <u>\$0</u> | |
| | \$52,90 | 00 | |
| 2 Palanga | | | \$0 |
| 3. Balance | | | <u>\$0</u> |
| | | | |
| | | | |
| | | | |
| IOTES: | | | |
| Revenue is from June through May | | | |
| Expenses are from July through June | | | |
| | | | |
| | | | |
| | | | |
| | | | |

| CALIFORNIA STATE UNIVE | RSITY, LOS ANGELES | | | |
|---|--------------------------|-----------|---------|--------------|
| 2015-2016 RESOURCE ALLO | CATION PLAN | | | |
| RAP-4: REVENUE PROGRAM | Л | | | |
| | | | | |
| | | | | |
| Adminstration and Finance | 500541 / Distribution Co | enter | | |
| | Domonton and ID/Nome | | Program | Duningt |
| Division | Department ID/Name | | Trogram | Project |
| Division Albert Frías / Administrative A | • | 9/11/2015 | 1 OF | Project 1 |

| ESTIMATE/UT | II IZATION | |
|-------------------------------------|------------|-------------|
| ESTIMATE/UT | ILIZATION | |
| | | |
| | | |
| 1. Source of Revenue | | |
| a. Mail Services Chargebacks | | (\$250,000) |
| | | |
| | | |
| 2. Utilization of Funds | | |
| a. Salaries and Wages | | \$54,650 |
| Management & Supervisory | \$0 | |
| Staff Salaries | \$0 | |
| Temporary Help | \$0 | |
| Overtime | \$6,250 | |
| Student Assistant | \$48,400 | |
| | \$54,650 | |
| b. Operating Expense | | \$195,350 |
| Supplies & Services | \$195,350 | |
| Equipment | \$0 | |
| | \$195,350 | |
| 3. Balance | | \$0 |
| 3. Balance | | Ψ0 |
| | | |
| | | |
| | | |
| IOTES: | | |
| Revenue is from June through May | | |
| Expenses are from July through June | | |
| | | |
| | | |
| | | |

| CALIFORNIA STATE UNIVED 2015-2016 RESOURCE ALLO RAP-4: REVENUE PROGRAM | CATION PLAN | | | |
|--|---|-------------------|-----------|------------|
| Administration and Finance Division | 500550 / Printing Center Department ID/Name | | Program | Project |
| Albert Frías / Administrative Ar Prepared By/Title | nalyst/Specialist | 9/11/2015 Date | 1 OF Page | 1 Pages |

| ESTIMATE/UTILIZATION | | | | | |
|-------------------------------------|-----------|-----------------|--|--|--|
| | | | | | |
| 1. Source of Revenue | | | | | |
| a. Printing Center Chargebacks | | (\$764,000) | | | |
| 2. Utilization of Funds | | | | | |
| a. Salaries and Wages | | \$229,200 | | | |
| Management & Supervisory | \$0 | | | | |
| Staff Salaries | \$130,302 | | | | |
| Temporary Help | \$26,487 | | | | |
| Overtime | \$34,875 | | | | |
| Student Assistant | \$37,536 | | | | |
| | \$229,200 | | | | |
| b. Operating Expense | | \$534,800 | | | |
| Supplies & Services | \$361,150 | | | | |
| Equipment | \$173,650 | | | | |
| | \$534,800 | | | | |
| 3. Balance | | \$0 | | | |
| 5. Balance | | <u> </u> | | | |
| | | | | | |
| | | | | | |
| | | | | | |
| OTES: | | | | | |
| Revenue is from June through May | | | | | |
| Expenses are from July through June | | | | | |
| | | | | | |
| | | | | | |
| | | | | | |
| | | | | | |