#### Cal State L.A.

### Fall 2010



## Faculty Fact Sheet

April 2011 # **5 1** 

FOR INFORMATION REGARDING CONTENT, PLEASE CALL (323) 343-2730

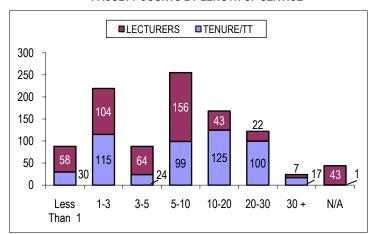
PREPARED BY THE OFFICE OF INSTITUTIONAL RESEARCH

This fact sheet contains an assortment of quantitative information pertaining to Cal State L.A. instructionally related personnel (including all faculty, librarians, coaches, and student academic employees). The total Fall 2010 count for these employees was 1,292. To avoid double counting individuals, each faculty member who had more than one assignment was counted based on the "primary assignment."

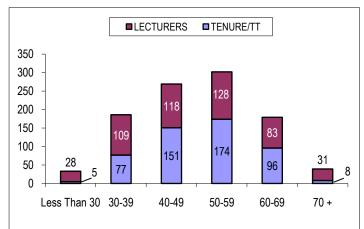
# FERP 29 TENURE/TT 511 LECTURERS 497 STU ASST 219 OTHER 36 0 200 400 600

**OVERALL COUNTS BY INSTRUCTOR GROUP** 

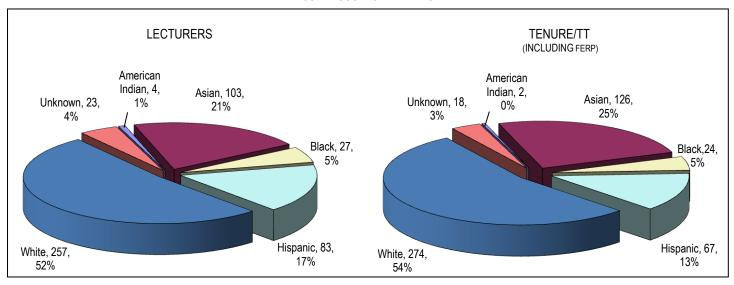
#### **FACULTY COUNTS BY LENGTH OF SERVICE**



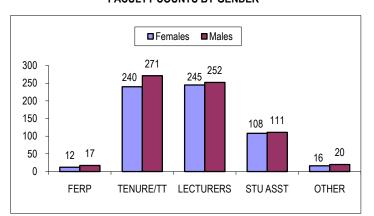
#### **FACULTY COUNTS BY AGE GROUP**



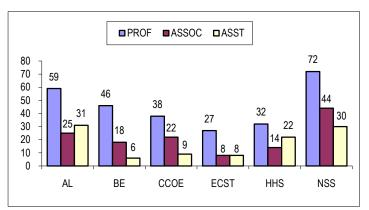
#### **FACULTY COUNTS BY ETHNICITY**



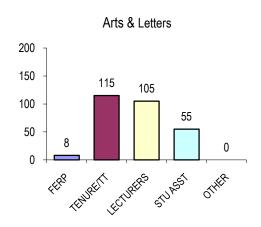
#### **FACULTY COUNTS BY GENDER**

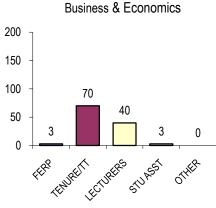


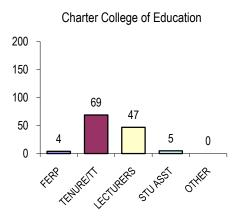
#### TENURE/TT RANK BY COLLEGE

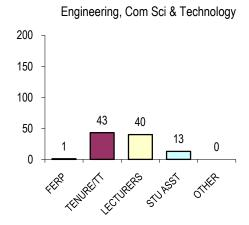


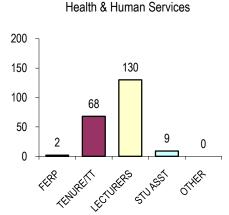
#### PRIMARY ASSIGNMENT HEADCOUNTS BY COLLEGE

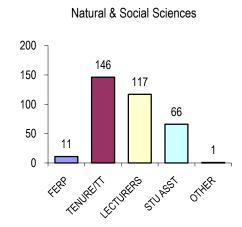












#### **FULL TIME EQUIVALENT FACULTY BY COLLEGE**

GROUP	AL	BE	CCOE	ECST	HHS	NSS	LIB	OTH <sup>1</sup>	TOTAL
FERP	4.7	2.0	2.2	1.0	1.1	7.8	0.0	0.0	18.9
TENURE/TT	114.2	70.0	69.0	42.3	68.3	146.3	0.0	0.0	510.0
LECTURERS	55.2	20.0	13.9	12.9	64.0	61.4	0.0	9.7	237.1
STUDENT	18.7	1.5	1.5	3.0	3.2	22.2	0.0	33.7	83.7
OTHER	0.0	0.0	0.0	0.0	0.0	1.0	13.0	20.3	34.3
Grand Total	192.8	93.5	86.6	59.2	136.6	238.6	13.0	63.6	884.0
FTES	3,611	2,013	1,333	932	2,767	5,376		119	16,151
MAJORS	2,839	3,231	1,712	1,891	5,527	4,210		732 <sup>2</sup>	20,142

<sup>1.</sup> Not affiliated with a college. 2. Cor

<sup>2.</sup> Consists primarily of "Undeclared".