Cal State L.A.

Fall 2008



Faculty Fact Sheet

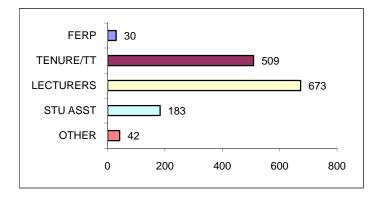


FOR INFORMATION REGARDING CONTENT, PLEASE CALL (323) 343-2730

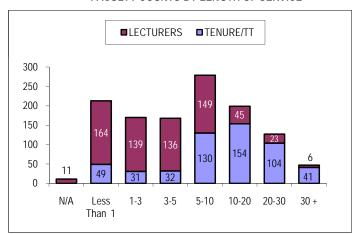
PREPARED BY THE OFFICE OF INSTITUTIONAL RESEARCH

This fact sheet contains an assortment of quantitative information pertaining to Cal State L.A. instructionally related personnel (including all faculty, librarians, coaches, and academic student employees). The total Fall 2008 count for these employees was 1,437. To avoid double counting individuals, each faculty member who had more than one assignment was counted based on the "primary assignment."

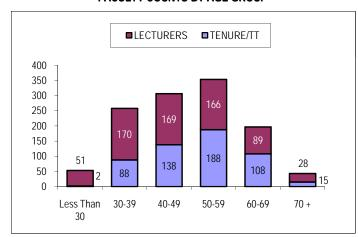
OVERALL COUNTS BY FACULTY



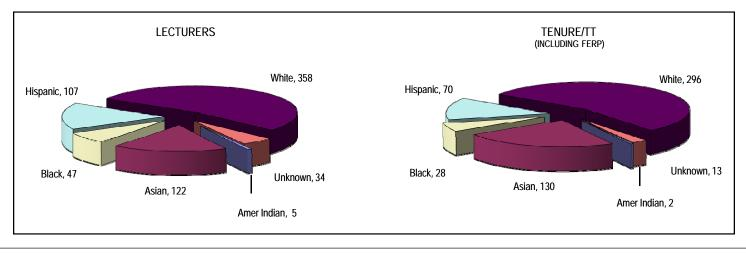
FACULTY COUNTS BY LENGTH OF SERVICE



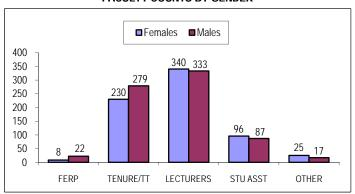
FACULTY COUNTS BY AGE GROUP



FACULTY COUNTS BY ETHNICITY



FACULTY COUNTS BY GENDER



PROF ASSOC ASST 90 80 70 60 50 40 30 28 22 17 13 43 22 15 7 7 12 12

CCOE

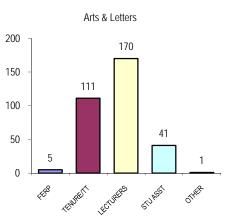
TENURE/TT RANK BY COLLEGE

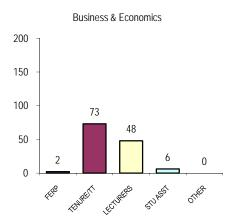
PRIMARY ASSIGNMENT COUNTS BY COLLEGE

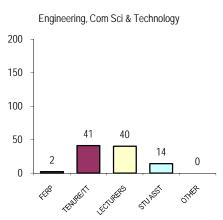
0

ΑL

ΒE



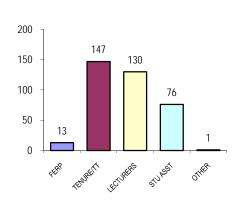




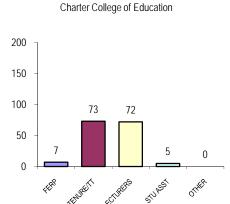
ECST

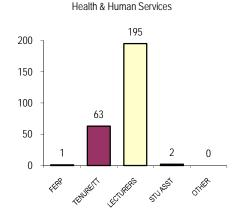
HHS

NSS



Natural & Social Sciences





FULL TIME EQUIVALENT FACULTY BY COLLEGE

GROUP	AL	BE	CCOE	ECST	HHS	LIB	NSS	OTH ¹	TOTAL
FERP	3.9	1.3	4.1	2.0	0.4		8.7	0.0	20.4
TENURE/TT	110.9	72.3	72.6	41.3	62.8		145.2	1.0	506.1
LECTURERS	83.1	24.1	23.7	13.5	88.8		76.1	9.3	318.6
STUDENT	15.1	2.5	1.7	4.6	0.7		26.7	18.7	70.0
OTHER	1	0.0	0.0	0.0	0.0	14.4	1.0	16.4	32.8
Grand Total	214	100.2	102.1	61.4	152.7	14.4	257.7	45.4	947.9
FTES	3,734	2,195	1,541	845	2,783		5,248	136	16,297 ³
MAJORS	2,916	3,496	2,029	1,805	5,040	·	4,070	1,387 ²	20,743